

www.gruppe38.dk

"The Trouser Button" - p. 1/8

# Technical Rider The Trouser Button

DK - 8000 Aarhus C

#### About the performance:

Duration:	50 minutes.
Load in/set-up:	4 hours.
Technical rehearsal:	3 hours
Break down:	1 hour.

In case of two consecutive performances, we prefer only 1  $\frac{1}{2}$  hours between show-start. F.ex. at 10:00 and 11:30.

#### Audience:

- Maximum 120 persons. The number can be lower depending on the condition of the venue. (see fig. 1 below)
- Audience have no admission to the venue before the performance starts.
- During the performance smoking and partake of candy, chips etc. is not allowed.
- cell-phones must be turned off during the performance.
- Age limit: <u>min. 9 years</u>

Children younger than the age limit have no admission and must be refused!!

#### Tour Manager:

Søren Søndberg ss@gruppe38.dk Phone: +45 2814 9511

## Any and all cost associated with complying the requirements in this technical rider will be at the organizers sole expense.

Venue:

Black Box with raked seatings. (see fig. 1 & fig. 2)

Stage:

- minimum width: 10 meters.
- minimum depth: 7,5 meters.
- No stage is required. We prefer to perform at groundlevel.

#### Seatings:

- chairs or benches.
- front row maximum width: 7 meters.
- last row maximum width: 13 meters.
- maximum distance between stage-front and last row: 9 meters.
- jump between the rows: minimum 20 cm.
- If Gruppe 38 is travelling in their own truck, it is possible for them to bring seating (benches) for about 100 children.

Free height to ceiling on stage:

• Minimum 4,5 meters.

Blackout:

• Total blackout is required.

"The Trouser Button" p. 3/8

#### **Technical equipment** (see fig 3):

- Gruppe 38 brings all technical equipment . Special agreements can be made.
- Light is runned from stage by the technician.
- There must be house-light for the audience in the venue.
- If our equipment goes by air or by ocean, we will need a 3,5 meters trestle ladder. Our technicians must have permission to climb ladders at venue.

#### Power:

• 380-415V, min. 32 A, 3 phases + 0 with CEE-plug. Maximum 10 meters from centre backstage. (Unless special agreements has been made)

#### Staff:

We need assistance for:

- loading in setup. (Depends on conditions of the approach to the venue.)
- connecting power.
- If there are made special agreements about technical equipment, we will need assistance according to make it work.

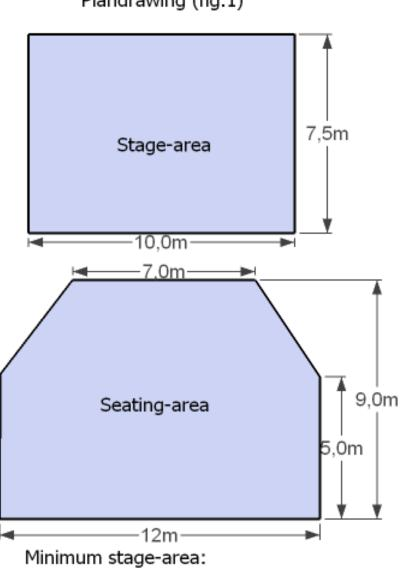
"The Trouser Button" p. 4/8

As organizer I accept and guarantee that we can fulfil all technical requirements:

Signature

Date and place

Special-agreements listed here:



"The Trouser Button" Plandrawing (fig.1)

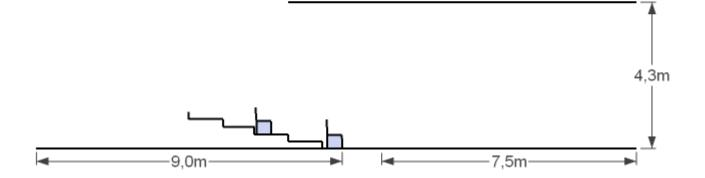
Width: 10 m., depth: 7,5 m.

Maximum seating-area: Width at stagefront max. 7 m. Width at back-row: max. 12 m. Depth front- to back-row: max.9 m.

"The Trouser Button" p. 6/8

"The Trouser Button"

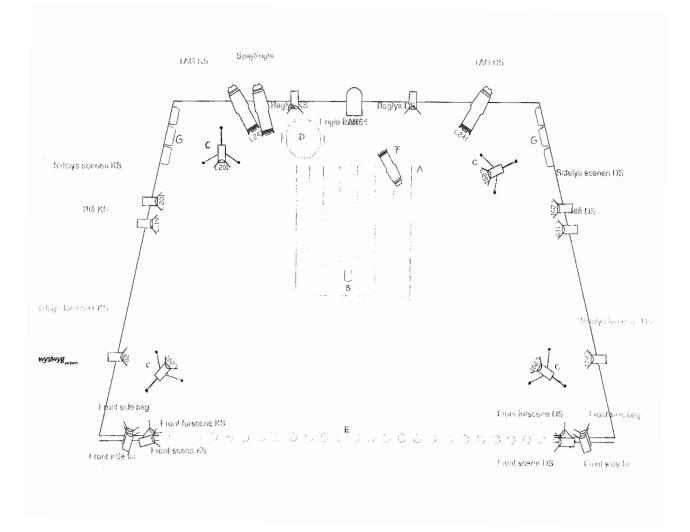
Elevation-drawing (fig.2)



Stage-area: Minimum depth: 7,5 m. - no raised stage required

Seating-area: Maximum depth: 9 m. Jump between rows: min. 0,20 m.

### "The Trouser Button" Technical Plan-drawing (fig. 3)



- A: Podium (2 x 2 meters)
- B: Par16 inside podium
- C: Lamps on rolling stands
- D: Motorized mirror-ball on floor-stand
- E: Light-chain with coloured bulbs
- F: Motorized bicycle-wheel w/profil on floor-stand underneath podium
- G: 3x500W "working-lamps" placed on grid.



"The Trouser Button" p. 8/8